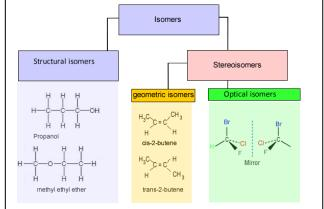
Lesson 5 Isomers optical and chiral centres

Click to revise chiral centres

Isomers are molecules that have the same molecular formula, but have a different arrangement of the atoms in 3D space. The diagram on the right summarises the three different isomers we will be studying.

A pair of optical isomers are also known as *enantiomers*. Enantiomers are chiral molecules that are mirror images of one another

A molecule that has optical isomers is known as a *chiral* molecule. Such molecules have one or more chiral centres. A chiral centre is a carbon surrounded



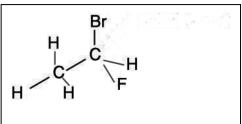
by four different groups of atoms. Click on the link above for a detailed explanation. Optical isomers have similar physical properties but totally different chemical properties. The link above explains this in more detail.

The number of possible optical isomers a molecule can have is determined by the number of chiral centres present according to the formula 2^y where y is the

number of chiral centres in the molecule.

Example 1

Identify the number of chiral centres present in 1-bromo-1-fluoroethane, pictured on the right.



Now there is only one carbon atom with four different groups of atoms surrounding it on the main carbon chain of the molecule. Carbon number 1 has a

Br, F, H and a CH_3 . So 1-bromo-1-fluoroethane has 2 optical isomers.

Example 2 . Only one optical isomer of

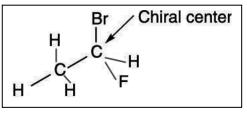
2,6-dimethyl-3-chlorooctane is active in a particular biological reaction all others cause dangerous side effects. Chemists must purify this isomer.

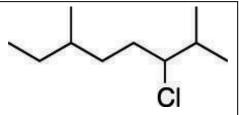
How many isomers are possible for this molecule, shown on the right?

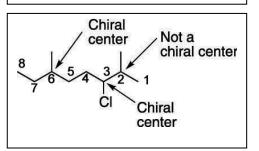
Take each carbon on the main chain separately and workout if four different groups of atoms surround it. There are only 2 chiral centres present C_1 and $C_8 = CH_3$ C_2 has two CH₃ goups coming of it

 $C_{4,} C_{5} and C_{7} = CH_{2}$

The molecule has $2^2 = 4$ optical isomers.







Name and draw the structural formulae of the following molecules and identify them as chiral or achiral. If chiral then give the number of optical isomers possible.
a) CH₃CHBrCl

b) CH₃CH₂CHClCH₃

c) CH₂Br CH₂CH₂CH₂CH(CH₃) CHClCH₃

d) CHBr₂CH₂CHClCH(CH₃)CHCl₂

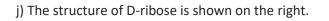
e) CH₃CHOHCOOH

f) CHClCBrCl

g) CH₃CH(NH₂)CH₂CHOHCH₃

- h) Tryptophan is shown on the right.
- a) Circle all the chiral centres found in the molecule.
- b) How many optical isomers are possible with this molecule.

- i) The amino acid valine is shown on the right.
- a) Circle all the chiral centres found in the molecule.
- b) How many optical isomers are possible with this molecule.



Circle all the chiral centres found in the molecule.

h) Retinal is formed frombeta-carotene. Both molecules areshown on the right.a) To what class of compounds doesretinal belong to?

b) How many chiral centres are present in beta-carotene?

